


Claas Lexion Concaves and Replacement Boxes (Wide/Narrow Body)

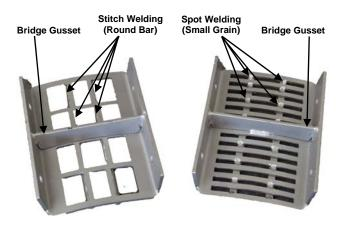
Nothing says heavy-duty like 3/8" by 2.5" C1045 US milled flashbar spanning the width of a concave 9 times. Now you can bolt in boxes that act as bridgework rather than having wire/holes weaken the structure and spear straw. That will fix the center point fatigue and "smile" indicating premature concave failure.




Concave showing both small grain and large grain boxes installed to show the difference.

These concaves can be ordered as small grain or large grain. The front half of each concave consists of a channel structure weldment that will provide strength and durability. Each concave accepts bolt in "boxes" that are reversible, replaceable and shear bolt protected as an additional safeguard for your combines' processor. Front mounting pins on these concaves are boronized to prevent wear of both the pin and bushing.

The box design adds to unit strength and the centerline design help divert material for improved crop flow to the twin rotor in the rear. Large grain boxes have large openings and round bar threshing action vs. small grain boxes with less open area and aggressive C1045 threshing bars. Airflow is not significantly impeded in either design.





These concaves and boxes fit all Claas Lexion Combines from Model 400 through 700 either 56" or 67" wide, and all Walkers and Twin Rotary Separators models. For a complete details of the concaves and boxes offered, see page 2.

Claas Lexion Concaves and Replacement Boxes (Wide/Narrow) Body

For all Lexion combines from Model 400 through 700, 56" or 67", Walker and Twin Rotary Separator Models.

AGCO Part No.	56" Concave
SBLX0013	Concave, Complete Narrow Body, Small Grain
SBLX0014	Concave, Complete Narrow Body, Large Grain
SBLX0015	Box, Round Bar, Narrow Body
SBLX0015V	Box , Round Bar, Narrow Body, Vee Notch
SBLX0017	Box, Small Grain, Narrow Body
SBLX0017V	Box, Small Grain, Narrow Body, Vee Notch

AGCO Part No.	67" Concave
SBLX0023	Concave, Complete Wide Body, Small Grain
SBLX0024	Concave, Complete Wide Body, Large Grain
SBLX0025	Box, Round Bar, Wide Body
SBLX0025V	Box , Round Bar, Wide Body, Vee Notch
SBLX0026	Box, Small Grain, Wide Body
SBLX0026V	Box, Small Grain, Wide Body, Vee Notch